### **INVESTMENT STRATEGY**

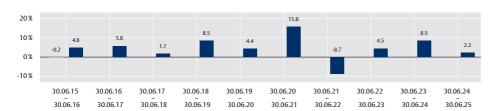
The Fund pursues an **active investment approach**. The Fund Manager can invest flexibly in the asset classes that appear attractive from his/her point of view in the respective capital market environment; the equity component is at least 25 per cent.

The basis for asset allocation is the Fund's own **independent investment world view**. The Fund deliberately does not follow any benchmark index. The primary objective is to generate sustainably attractive returns. Whether an individual investment is attractive is assessed within the framework of a thorough company analysis.

The **risk-reward ratio** is decisive for every investment decision; the potential return must clearly overcompensate for any risk of loss. The portfolio structure is based on the five guidelines of the Flossbach von Storch Pentagram diversification, quality, flexibility, solvency, and value. The composition of the portfolio is made by the Fund Manager exclusively in accordance with the criteria defined in the investment policy and is regularly reviewed and adjusted if necessary.

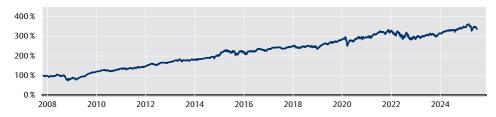
The investment strategy includes in-house valuation models, ESG integration, engagement, and the exercise of voting rights. In addition, exclusion criteria defined within the Sub-Fund's investment policy are taken into account. The Sub-Fund is categorized as an Article 8 product within the definition of the Disclosure Regulation (EU) 2019/2088 (SFDR). For detailed information on the objectives and investment policy, please refer to the current Sales Prospectus and the Key Information Document (PRIIP-KID).

## **ANNUAL PERFORMANCE IN EUR (IN %)**



Share class (net) in consideration with the maximum issue surcharge of 5 %Share class (gross)

# PERFORMANCE IN EUR SINCE 23 OCTOBER 2007 (GROSS, IN %)



# ACCUMULATED AND ANNUALISED PERFORMANCE IN EUR (GROSS, IN %)



Source: Depositary and Flossbach von Storch, status: 30.06.25

# **EXPLANATORY NOTES REGARDING PERFORMANCE**

Gross fund performance (BVI method) takes into account all costs incurred at fund level (for example, management fees), net fund performance also takes into account the subscription fee. Further costs may be charged individually at customer level (e.g. custody fees, commissions and other charges). Example calculation (net method): An investor wishes to buy shares with capital of f(.000.8 assed on a maximum subscription fee of 5%, 6% owill be deducted from their investment as a one-off initial charge. In addition, custody fees may also be applied, which will further reduce the investor's return. The level of custody fees can be found in your bank's schedule of fees and services. Please refer to the cost details presented in this document to determine the maximum subscription fee for the share class of the sub-fund. The reference index is merely informative. It does not constitute any obligation from the fund manager to track the index or achieve the same performance. Past performance is not a reliable indicator of future performance.

CATEGORY: MULTI ASSET Data as per 30 June 2025

## DE LU ADVERTISEMENT | Page 1 of 4

Securities ID No. (WKN)	A0M430
ISIN	LU0323578657
Valor number	3442142
Domicile	Luxembourg
SFDR Category	Article 8
Share class	R
Fund currency	EUR
Share class currency	EUR
Launch date	23 October 2007
Financial year end	30 September
Income utilisation	Distribution
Authorised for distribution	
Fund type	AIF / SICAV
Fund assets	EUR 23.86 billion
Redemption price	EUR 307.59
Minimum subsequent investment	none
	none
investment	none 1.62 % p.a.
investment Costs <sup>1</sup>	1.62 % p.a.
Costs¹ Ongoing charges which includes a	1.62 % p.a.  1.47 % p.a.  0.03 % p.a.
investment  Costs¹  Ongoing charges  which includes a management fee of	1.62 % p.a.  1.47 % p.a.  0.03 % p.a.  Up to 10% of the gross share value performance, but no more than 2.5% of the average value of the sub-fund's assets during the accounting period, provided that ti gross share value at the end of ar accounting period exceeds the share value at the end of the preceding accounting periods of the last 5 years (see the prospectus further details). The payment is
investment  Costs¹  Ongoing charges  which includes a  management fee of  Transaction costs	1.62 % p.a.  1.47 % p.a.  0.03 % p.a.  Up to 10% of the gross share valu performance, but no more than 2.5% of the average value of the sub-fund's assets during the accounting period, provided that ti gross share value at the end of ar accounting period exceeds the share value at the end of the preceding accounting periods of the last 5 years (see the prospectus further details). The payment is made annually at the end of the end of the
investment  Costs¹  Ongoing charges  which includes a management fee of  Transaction costs  Performance fee  Redemption fee  Exchange commission	1.62 % p.a.  1.47 % p.a.  0.03 % p.a.  Up to 10% of the gross share value performance, but no more than 2.5% of the average value of the sub-fund's assets during the accounting period, provided that til gross share value at the end of ar accounting period exceeds the share value at the end of the preceding accounting periods of the last 5 years (see the prospectus frurther details). The payment is made annually at the end of the counting period.  0.00 %  up to 3.00 %  he units to be purchased for

# Partial tax exemption for investors resident in Germany

**Balanced mutual funds:** at least 25 % of the value of the sub-fund is invested in equity investments. (Pursuant to Section 2 paragraph 7 German Investment Tax Act)

# MANAGEMENT COMPANY

Flossbach von Storch Invest S.A. 2, rue Jean Monnet 2180 Luxembourg, Luxembourg

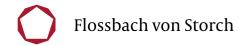
# www.fvsinvest.lu DEPOSITARY

BNP PARIBAS, Succursale de Luxembourg

60, avenue J.F. Kennedy, L-1855 Luxembourg, Luxembourg

¹ In addition to the management fee, the fund is charged further costs such as transfer agent fees, transaction costs, and various other charges. Further information about ongoing and one-off costs can be found in the key information document (PRIIP-KID), the sales prospectus, and the most recent annual report.

\* YTD: Most recent month-end performance since the beginning of the year YTQ: Performance since the beginning of the year to the end of the most recent quarter



## **TOP 10 EQUITY POSITIONS (IN %)**

1.	RECKITT BENCKISER GROUP	3.69%
2.	DEUTSCHE BÖRSE	2.96%
3.	MERCEDES-BENZ GROUP	2.75 %
4.	UNILEVER	2.73 %
5.	ADIDAS	2.65 %
6.	AMAZON.COM	2.52 %
7.	BMW ST	2.51%
8.	ROCHE HOLDING	2.45 %
9.	DIAGEO	2.34%
10.	NOVO NORDISK B	2.32 %
Total		26.92%

### TOP 10 SECTORS FOR EQUITIES (IN %)

1.	Consumer Staples	19.42 %
2.	Consumer Discretionary	18.78%
3.	Health Care	17.71%
4.	Financials	15.69%
5.	Information Technology	14.09%
6.	Industrials	10.68%
7.	Communication Services	2.64%
8.	Materials	0.99%

Source: Depositary and Flossbach von Storch,


status: 30.06.25

Source: Depositary and Flossbach von Storch,

status: 30.06.25

At present 65 securities are included in the portfolio, of which 53 are equities.

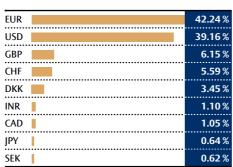
## **ASSET ALLOCATION (IN %)**



\* Please note: equity index derivatives may include futures and delta-weighted options on indices Source: Depositary and Flossbach von Storch.

status: 30.06.25

## **CURRENCIES AFTER HEDGING IN EUR (IN %)**



Source: Depositary and Flossbach von Storch,

# **MONTHLY COMMENTARY**

The recovery on the US equity markets continued in June, with technology stocks in particular making further gains. The broad-based US S&P 500 equity index rose by 5.1% in US dollar terms over the month and reached a new all-time high. However, the weakness of the US dollar is particularly noteworthy. The persistently high budget deficit in the USA and Donald Trump's attacks on the Federal Reserve weakened confidence in the stability of the world's leading currency, which lost around 4% against the euro over the month and reached its lowest level for almost four years at 1.18. Due to the weakness of the dollar, the positive performance on the US equity market has not left much for investors from the eurozone. From a European perspective, the depreciation of the US dollar also weighed negatively on the performance of gold, the price of which remained almost constant in US dollar terms but fell by over three per cent in euro terms. Excluding gold, the portfolio's exposure to the US dollar is only around 30 per cent due to partial hedging.

While stocks from the technology sector in particular rose in June, stocks from the consumer and pharmaceutical sectors performed weakly. With high growth rates, the so-called 'big tech' companies such as Microsoft and Amazon are increasingly establishing themselves as utility models. In our portfolio, the two stocks mentioned above were among the biggest profit contributors in June, alongside shares in Nike and French electronics specialist Legrand. Under new CEO Elliott Hill, Nike was able to send initial signals that the environment should improve looking ahead. The stocks of sporting goods manufacturer Lululemon and spirits supplier Diageo, among others, had a negative impact. Our hedge on the S&P 500 index also cost us performance in June.

Our equity portfolio currently contains several stocks with an 'opportunity character'. We define these as companies with above-average, but not outstanding quality, which in our view may have relatively high potential for value recovery. In the current difficult consumer environment, these stocks are still struggling; however, we are convinced that they have developed recovery potential in the long term due to their earnings and brand strength. We have reduced gold to just under 10 per cent of the portfolio in recent months following the price rise. Regarding bonds, the yields still seemed too low for the qualities we were looking for, so our ratio remains low at 3.2 %. We have temporarily reduced the gross equity allocation of 75.1 % by around 10 percentage points by hedging the S&P 500 index.

**CATEGORY: MULTI ASSET** Data as per 30 June 2025

## DE LU ADVERTISEMENT | Page 2 of 4

#### **FUND MANAGEMENT**



'Active, benchmark independent portfolio management always starts with a blank sheet of

Dr. Bert Flossbach Simon Jäger, CFA Dr. Kai Lehmann, CFA Jonas Nahry Dr. Tobias Schafföner

#### **AWARDS**

# Morningstar Rating™ overall\*:



\* Morningstar Rating™ overall: © (2025) Morningstar Inc. All rights reserved. The information contained herein: (1) is protected by copyright for Morningstar and / or its content providers; (2) may not be copied or distributed, and (3) is not guaranteed with regard to its accuracy, completeness, or timeliness. Neither Morningstar nor its content providers are liable for any damages or losses that may result from the use of this information. Ratings refer to the previous month.

For more information on Morningstar's ratings, please visit: http://www.morningstar.co.uk/uk/help/Methodol ogy.aspx

status: 31.05.25



#### OPPORTUNITIES

- + Flexible investment policy without benchmarking.
- + Risk is broadly diversified by investing in a range of asset classes (e.g. equities, bonds, convertible bonds and precious metals). Market potential can be exploited by investing across a wide range.
- + Investing in assets denominated in a foreign currency can have a positive impact on unit values as a result of exchange rate movements.
- + Derivatives can be used to increase potential yields.
- + Precious metals (e.g. in the form of gold) can be used to increase potential yields.

#### RISKS

- Market risks: The securities in which the Management Company invests the sub-fund assets present opportunities for gain but also the possibility of risk. The ESG criteria restrict the selection of target investments in terms of category and number, sometimes considerably. If a sub-fund invests directly or indirectly in securities and other assets, it is subject to many general trends and tendencies on the markets, which are sometimes attributable to irrational factors, particularly on the securities markets. Losses can occur when the market value of the assets decreases against the cost price. If a unit holder disposes of units in a sub-fund at a time when the quoted price of the sub-fund assets is less than at the time of investment, then the unit holder will not recover the full value of the investment. While each sub-fund constantly strives to achieve growth, growth cannot be guaranteed. The risk exposure of the investor is, however, limited to the sum invested. There is no obligation to make additional capital contributions beyond investors' investments.
- Currency risks: If a sub-fund holds assets which are denominated in foreign currencies, it shall be subject
  to currency risk. In the event of a devaluation of the foreign currency against the reference currency of
  the subfund, the value of the assets held in foreign currencies shall fall.
- Credit risks: The fund may invest part of its assets in bonds. The issuers of these bonds could become insolvent, causing the bonds to lose some or all of their value.
- Interest change risks: Investing in securities at a fixed rate of interest is connected with the possibility
  that the current interest rate at the time of issuance of a security could change. If the current interest
  rate increases as against the interest at the time of issue, fixed rate securities will generally decrease in
  value. Conversely, if the current interest rate falls, fixed rate securities will increase.
- Risks relating to the use of derivatives: The fund may enter into derivative transactions for the purposes listed in the key information document (PRIIP-KID) and the sales prospectus. This means increased opportunities, but also increased risk of losses. The use of derivatives to hedge against losses may also reduce the profit opportunities of the fund.
- Risks of precious metals and commodities: Precious metals and commodities may be subject to greater price fluctuations. Trading prices may also fall.

Please read the Prospectus and particularly the RISK WARNINGS section and the specific annex of the subfund to understand the risks and benefits of this product.

CATEGORY: MULTI ASSET Data as per 30 June 2025

DE LU ADVERTISEMENT | Page 3 of 4

#### **INVESTOR PROFILE**


## **GROWTH-ORIENTED:**

The fund is appropriate for growth-oriented investors. Due to the composition of the net subfund assets, there is a high degree of risk but also a high degree of profit potential. The risks may consist in particular of currency risk, credit risk and price risk, as well as market interest rate risks.


## **INVESTMENT HORIZON:**

Long-term: ≥ 5 years

#### RISK INDICATOR



The risk indicator assumes you keep the product for 5 years. The actual risk can vary significantly if you cash in at an early stage and you may get back less. The summary risk indicator is a guide to the level of risk of this product compared to other products. It shows how likely it is that the product will lose money because of movements in the markets or because we are not able to pay you. We have classified this product as 3 out of 7, which is a medium-low risk class. This rates the potential losses from future performance at a medium-low level, and poor market conditions are unlikely to impact our capacity to pay you.



### **LEGAL NOTICE**

One of the purposes of this document is to serve as advertising material.

This publication does not constitute an offer to sell, purchase or subscribe to securities or other assets. The information and estimates contained herein do not constitute investment, legal and/or tax advice or any other form of recommendation. In particular, this information is not a replacement for suitable investor and product-related advice and, if required, advice from legal and/or tax advisers. Detailed information about the fund(s) can be found in the sales prospectus as well as in the articles of association, management regulations or contract conditions, in conjunction with the latest respective audited annual report and semi-annual report, if the latter is published later than the most recent annual report. These documents form the sole binding basis for any purchase. The said documents and the Key Information Document (PRIIP-KID) are available free of charge in English and German (and, as required, further languages) from the respective management company or the custodian/depositary or from agents in those countries where the funds have been admitted for distribution. You can view the aforementioned documents at any time via https://www.fvsinvest.lu/. For the summary of investor rights with additional information regarding legal disputes, please refer to the website https://www.fvsinvest.lu/investor-rights. The management company may make any country-specific adjustments to the distribution authorisation, including the revocation of distribution regarding its investment funds.

The information contained and opinions expressed in this publication reflect the views of Flossbach von Storch at the time of publication and are subject to change without prior notice. Forward-looking statements reflect the judgement and future expectations of Flossbach von Storch. Actual performance and results may, however, differ materially from such expectations. All information has been compiled with care. However, no guarantee is given as to the accuracy and completeness of information and no liability is accepted. The value of any investment can fall as well as rise and you may not get back the amount you invested. In connection with the brokerage of fund units/shares, Flossbach von Storch and/or its distribution partners may receive reimbursements from costs charged to the fund by the management company in accordance with the relevant sales prospectus. The tax treatment of the investment depends on the investor's personal circumstances and may be subject to change. For more information please consult your professional tax adviser.

The units/shares issued by this fund may only be offered for purchase or sold in jurisdictions in which such offer or sale is permitted. Accordingly, the units/shares of this fund must not be offered for purchase or sold neither within the USA nor to or for the account of US citizens or US persons domiciled in the USA. Additionally, the units/shares issued by this fund must not be offered for purchase or sold to "US-Persons" and/ or entities, which are owned by one or more "US-Persons" based on the definitions set out in the "Foreign Account Tax Compliance Act (FATCA)". This document and the information contained herein must not be distributed in the USA. The distribution and publication of this document as well as the offer or sale of the fund's units/shares may also be subject to restrictions in other jurisdictions.

The latest net asset value (NAV) of the fund can be obtained from the management company's website.

Past performance is not a reliable indicator of future performance.

The document issued in German is legally binding. This English translation is only for the purpose of convenience.

A comprehensive glossary of topics and terms (in German) can also be found at http://www.flossbachvonstorch.com/glossar/.

© 2025 Flossbach von Storch. All rights reserved.

CATEGORY: MULTI ASSET Data as per 30 June 2025

DE LU ADVERTISEMENT | Page 4 of 4

#### CONTACTS FOR INVESTORS

## Sales and information agent in Germany

Flossbach von Storch SE Ottoplatz 1, 50679 Cologne Germany

Phone: +49. 221. 33 88-290 E-Mail: info@fvs.com

Web: www.flossbachvonstorch.de

# **Paying agent in Germany**

BNP Paribas S.A., Niederlassung Deutschland Senckenberganlage 19, D-60325 Frankfurt/Main